Dignity Fund Oversight and Advisory Committee

March 6, 2017

Caregivers: General Trends

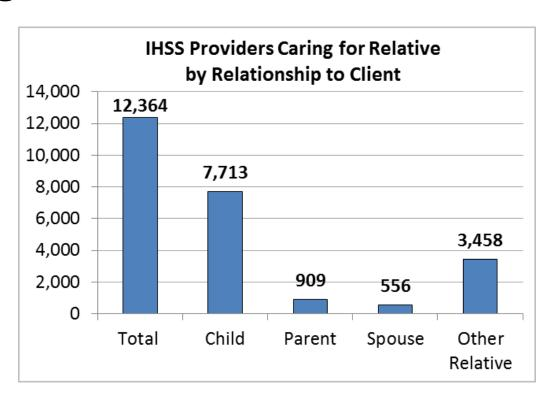
- Primarily women (60%)
- Average age of 49
- About 60% are employed in other part-time or fulltime positions
- Most vulnerable to negative health impacts:
 - Higher-hour caregivers
 - Co-resident caregivers
 - Primary caregivers

Caregivers: IHSS Independent Providers Caring for a Relative

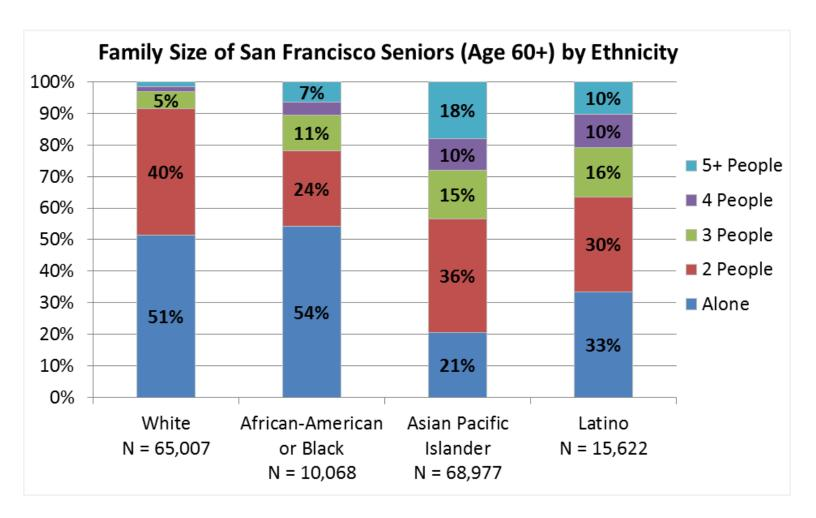
- Female (65%)
- Average age: 51
 - 89% below age 65
- Language:
 - Cantonese (44%)
 - English (30%)



- Outer Mission/Excelsior/Ingleside: 14%
- Visitacion Valley: 10%



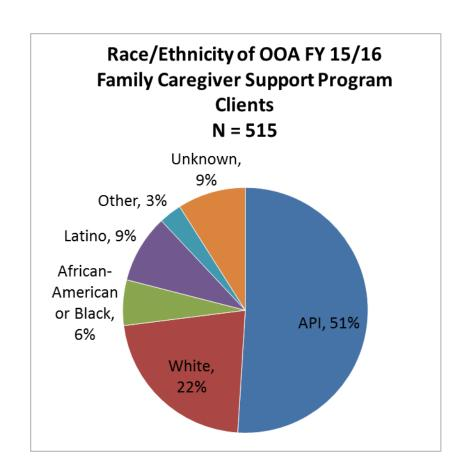
Caregivers: San Francisco Seniors by Living Arrangement



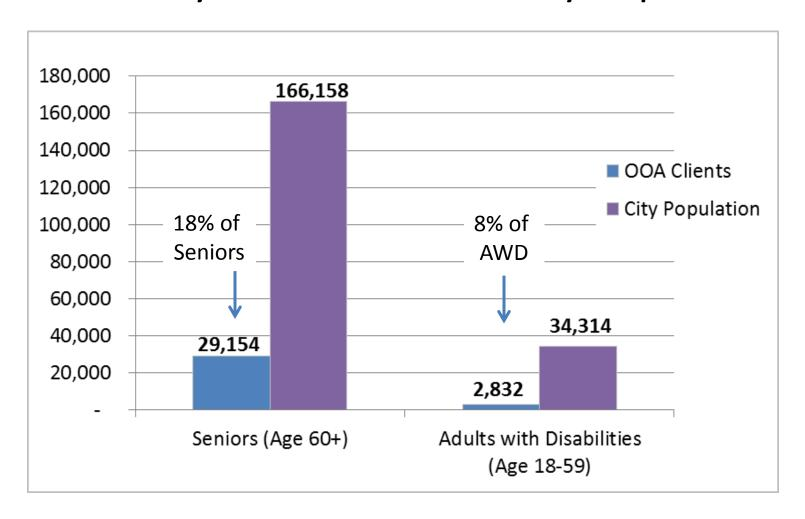
Caregivers: OOA Family Caregiver Support Program

FY 15/16: 515 clients served

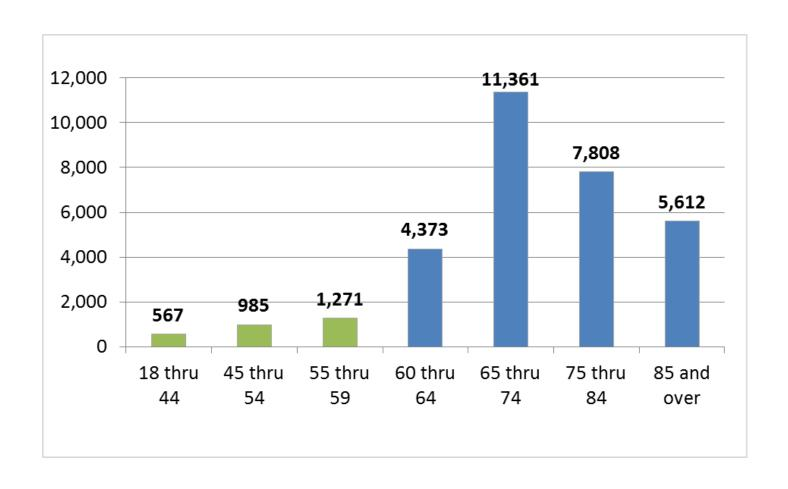
- Respite care: 105 clients(2,520 hours)
- Support services: 505clients
- Average age: 61



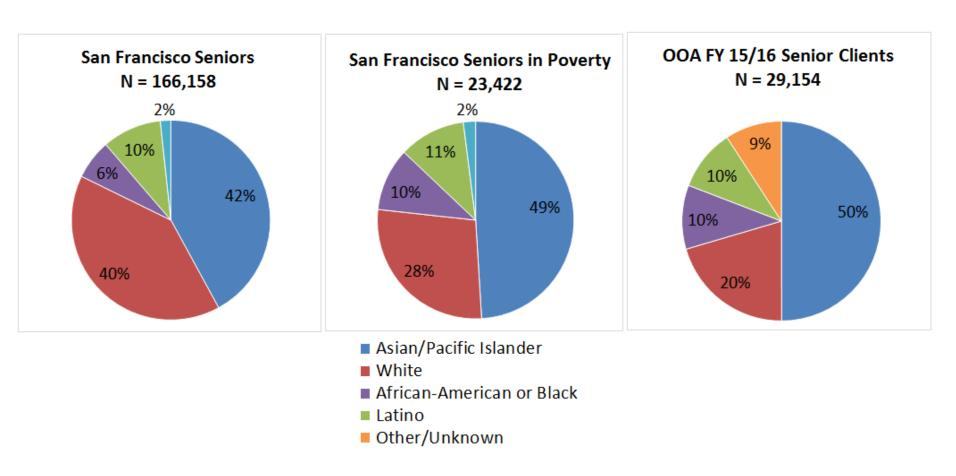
By the Numbers: # Served by OOA Clients vs. City Population



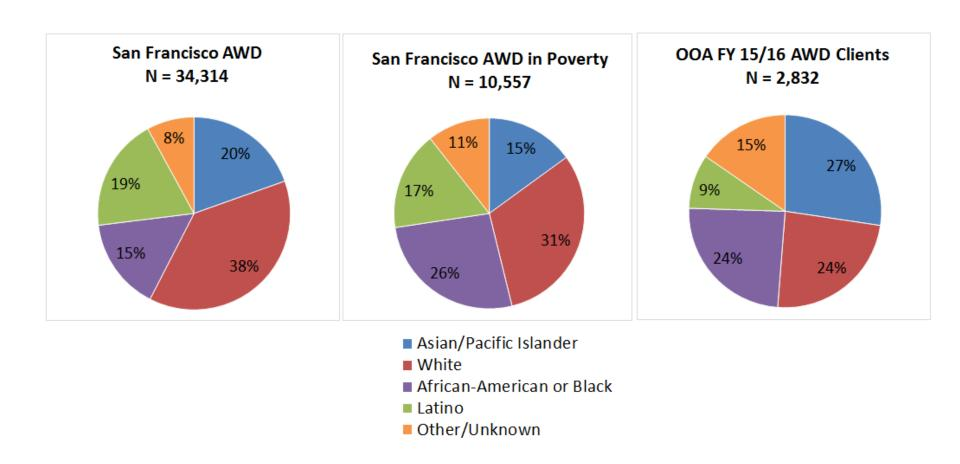
OOA Clients by Age N = 31,987



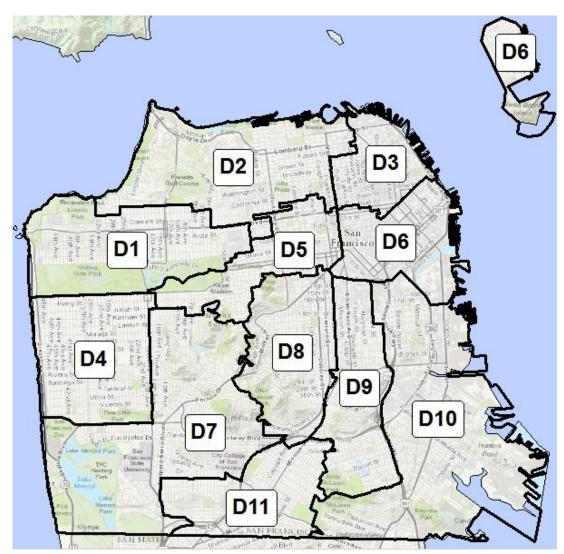
Race/Ethnicity of SF Seniors and OOA Clients



Race/Ethnicity of SF AWD and OOA Clients

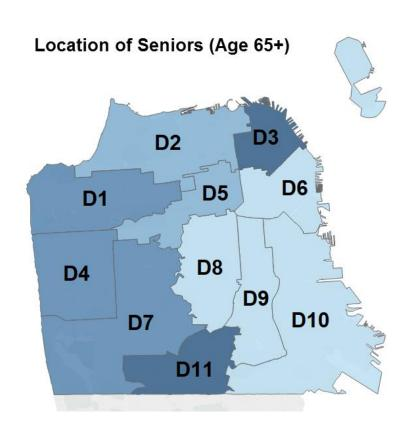


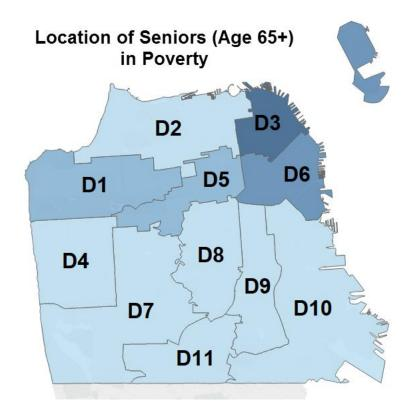
San Francisco Supervisorial Districts



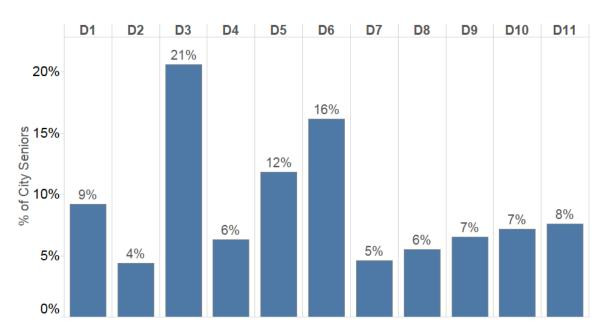
District	Neighborhoods			
D1	Richmond			
D2	Marina, Pacific Heights, Russian Hill			
D3	Chinatown, North Beach, Nob Hill, Polk Gulch			
D4	Sunset, Parkside			
D5	Fillmore/Western Addition,			
	Japantown, Lower Haight, Inner			
	Sunset			
D6	Tenderloin, SOMA, Mission Bay,			
	Treasure Island			
D7	West of Twin Peaks, Lakeshire, West			
	Portal, Inner Sunset			
D8	Upper Market, Noe Valley, Castro,			
	Diamond Heights			
D9	Mission, Bernal Heights, Portola			
D10	Bayview-Hunter's Point, Visitacion			
	Valley, Potrero Hill			
D11	Ingleside, Excelsior, OMI			

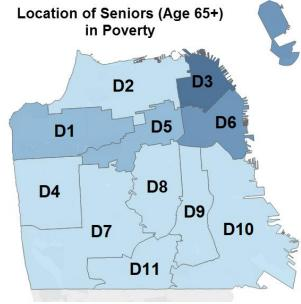
Location of SF Seniors





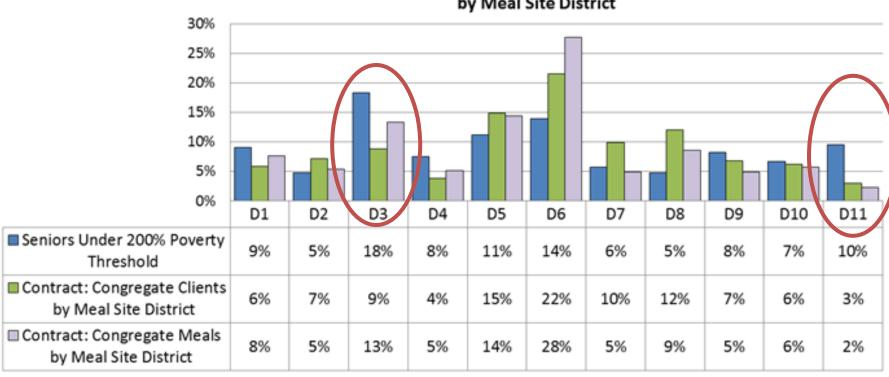
Location of SF Seniors in Poverty



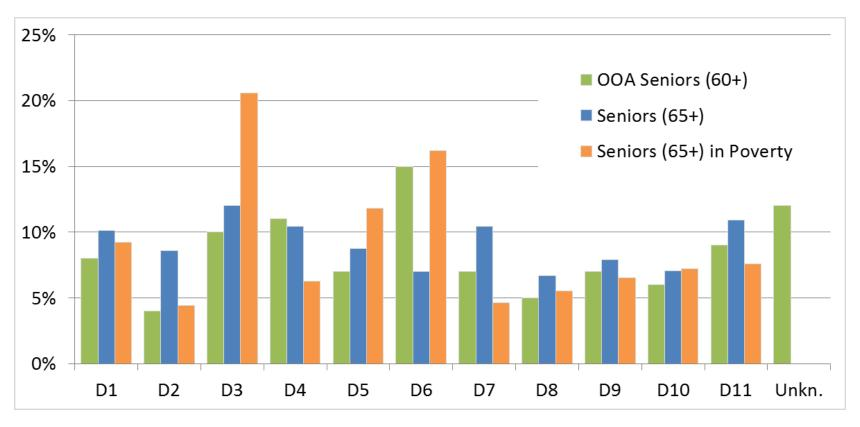


Example

Congregate Meals FY 15/16: Low-Income Seniors and Contracted Service Levels by Meal Site District



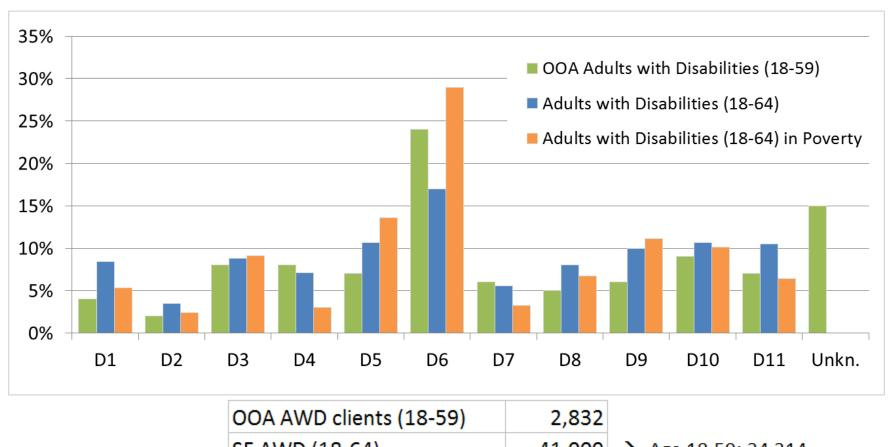
Location of SF Seniors and OOA Senior Clients



OOA Seniors (60+)	29,154	
SF Seniors (65+)	113,130	→ Age 60+: 166,158
SF Seniors (65+) in Poverty	16,335	→ Age 60+: 23,422

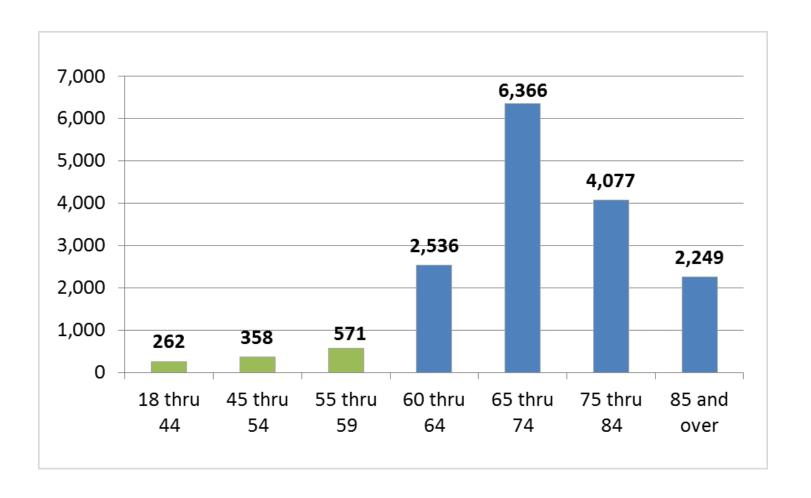
Source: 2013 5-Year ACS Estimates. OOA FY 15/16 database.

Location of SF Seniors and OOA AWD Clients

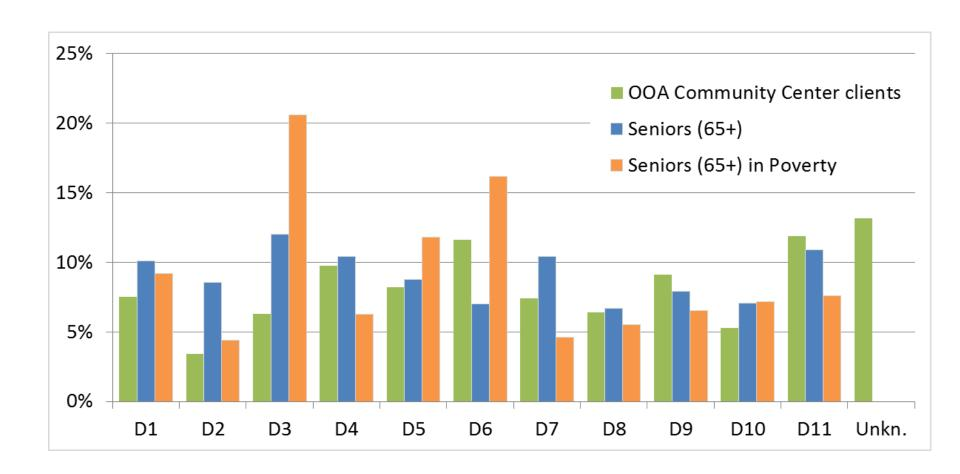


OOA AWD clients (18-59)	2,832	
SF AWD (18-64)	41,009	→ Age 18-59: 34,314
SF AWD (18-64) in Poverty	12,902	→ Age 18-59: 10,557

OOA Clients @ Community Service Centers N = 16,423



Compare: OOA Community Service Center Clients vs. City Population



Compare: OOA Community Service Center Clients vs. City Population → Add Site Location

