

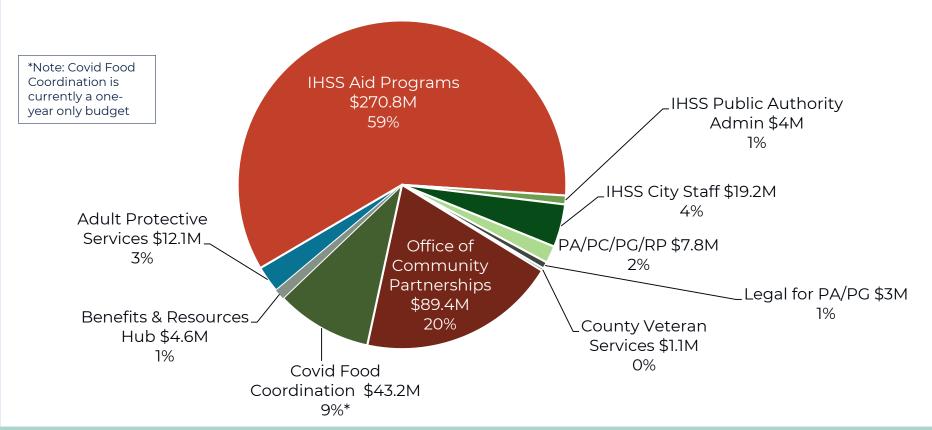
DAS FY22-23 & FY23-24 Budgets

Human Services Agency
Department of Disability and Aging Services
Presentation to the DAS Commission

January 5, 2022

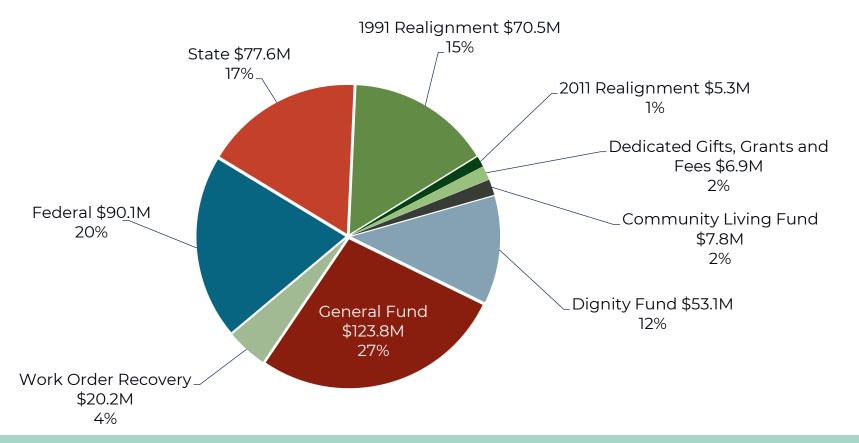


DAS FY21-22 Original Budget by Program \$455.2M



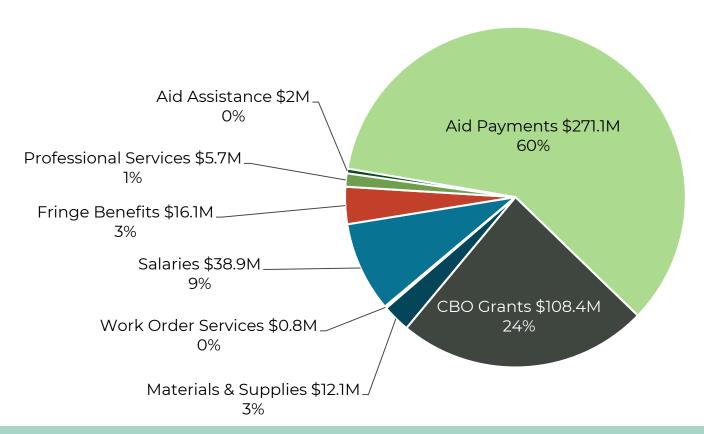


DAS FY21-22 Original Budget By Sources \$455.2M





FY21-22 Original DAS Budget by Category \$455.2M





Mayor's FY22-23 & FY23-24 Budget Projections

Citywide Projected Shortfall (in Millions)	FY22-23	FY23-24	
Total Revenue Increase	40.1	323.4	
Baselines & Reserves: Salary & Benefits: Citywide Operating Budget Costs*: Departmental Costs: Total Expenditures — Decrease / (Increase)	(112.9) (57.8) 132.9 24.0 (13.9)	(202.7) (81.7) 58.4 (15.5) (241.5)	
Total Surplus	26.2	81.9	
*Citywide Uses include: general operating increases (e.g. minimum wage, utility rates, and debt service)			



Mayor's Budget Drivers

- Strong pension returns reduce payments required in the budget and beyond, reducing the deficit in out-years
- Improved revenue picture
 - Strong property and transfer tax; continued weakness in hotel, sales, and business taxes
 - But new local taxes and State and Federal stimulus/relief measures have improved the picture
- Salary and Benefits assumes CPI-based (3.25% in FY 22-23, 2.83% in FY 23-24)
 wage increases in future years; non-police and fire unions will be in negotiation this spring
- High-degree of uncertainty remains, but overall picture is positive



Mayor's Budget Instructions & HSA Approach

- There is no General Fund reduction target; departments should submit budgets within their base General Fund
- Budgets should reflect the Mayor's priorities, which include:
 - Continuing the historic recent investments in homelessness, mental health, and anti-poverty programs
 - Restoring the vibrancy of the City, including improving public safety and street conditions;
 - Focusing on economic recovery;
 - Delivering on accountability and equity in City spending.
- HSA expects some limited opportunities for growth and new investment, given a stronger local, State and Federal budget picture, balanced against less demand than anticipated for some HSA safety net services which leads to revenues declines



IHSS

- The City's MOE is projected to be \$153.5 M in FY21-22
 - Assuming proposed wage increases can be implemented, it will grow:
 - +\$14.2 M in FY 22-23 to \$167.7 M
 - +\$10.8 M in FY 23-24 to \$178.5 M
- Wage growth starting July 2023 is based on Consumer Price Index estimates

	July 1, 2021	July 1, 2022	July 1, 2023	July 1, 2024
IHSS Worker	\$18.00 per	\$18.75 per	\$19.33 per	\$19.93 per
Wage	hour	hour	hour	hour



DAS Caseloads

Program	FY 20-21
Adult Protective Services	Clients: 5,002 Reports of abuse: 7,049
County Veterans Service Office	Clients: 2,006
In-Home Support Services (All unique clients served during the fiscal year)	Clients: 26,679
Integrated Intake and Referral (at Benefits and Resource Hub)	Program Intakes: 16,168
Office of Community Partnerships	Clients: 36,740 Enrollments: 85,482
Congregate Meals	Clients: 13,389
Community Service Centers	Clients: 13,557
Home-Delivered Meals	Clients: 6,449



DAS Highlights

IHSS

- 8.5% growth in caseload since 2019
- Pilot to expand and improve coordination of IHSS in Permanent Supportive Housing sites as HSH expands

Adult Protective Services

- State expansion lowers APS eligibility age to 60, mandates longer-term engagement with clients - \$2.4 M in new State funds to support
- Home Safe program continuation and expansion \$3.4 M new State funds to be spent by FY 23-24

Public Conservator

Outreach/education per Outpatient Referral pilot evaluation

Public Guardian

Quality Assurance Program Manager



DAS Highlights

Office of Community Partnerships

- Continue to adapt to challenges of Covid-19 pandemic
- Surge in demand for Nutrition services
- Dignity Fund Community Needs Assessment in process
- BIPOC Listening Sessions
- Disability Community Cultural Center

Benefits and Resource Hub

- Civic Bridge Innovation project
- Transitioned hundreds of clients from Great Plates Delivered program to DAS nutrition programming

County Veterans Services Office

- Microsoft Bookings for online consultations
- In-person expansion: VA Med Center at Ft Miley



DAS FY22-23 & FY23-24 Budget Timeline

- Dec 15 Mayor's Budget Instructions Released
- Jan 5 DAS Commission First Meeting
- Feb 2 DAS Commission Second Meeting
- Feb 22 Agency Proposed Budget due to Mayor
- June 1 Mayor submits budget to Board of Supervisors
- June Board of Supervisors Budget Committee Hearings
- July Budget Considered at Board of Supervisors

